## **Electric vehicle production**

in the Czech Republic

## April 2022



category M1

month

2022

100%

**6,82%** 

Passenger cars April January-April cumulation Total passenger vehicles production 361 349 100% Total passenger vehicles production 92 259 of these BEVs 21 495 5,95% of these BEVs 6 295 15 274 4,23% 5 653 of these PHEVs of these PHEVs 36 769 10,18% 11 948 Total electric passengers vehicles production Total electric passengers vehicles production 11 948 8 473 9 99 6 351

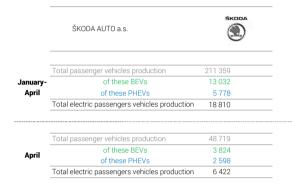




March

Apr

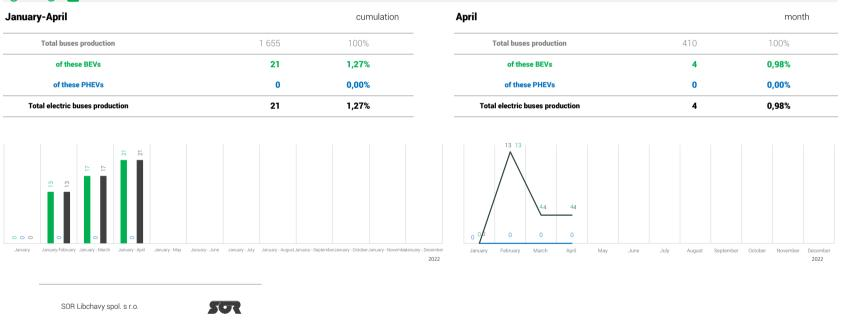
2022



Hyundai Motor Manufacturing Czech s.r.o.	Нушпан
Total passenger vehicles production	103 901
of these BEVs	8 463
of these PHEVs	9 496
Total electric passengers vehicles production	17 959
Total passenger vehicles production	29 600
of these BEVs	2 471
of these PHEVs	3 055
Total electric passengers vehicles production	5 526

Buses

categories M2 and M3




January of these BEVs 8 of these PHEVs April 0 Total electric buses production 8 of these BEVs of these PHEVs 4 April Total electric buses production



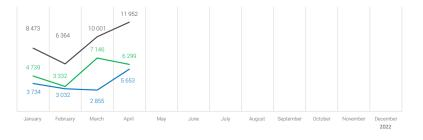


## TOTAL Electric vehicles

January-April cumulation 21 516 **Total BEVs production Total PHEVs production** 15 274 Total electric vehicles production 36 790



	month
6 299	
5 653	
11 952	
	5 653



© Sdružení automobilového průmyslu 18.5.2022 www.autosap.cz

categories  $M1,\,N1,\,M2$  and M3